

Regular Article - Theoretical Physics

Observational constraints on a logarithmic scalar field dark energy model and black hole mass evolution in the Universe

Dan Wang^{1,a}, M. Koussour^{2,b}, Adnan Malik^{3,c}, N. Myrzakulov^{4,5,d}, G. Mustafa^{6,7,e}

- ¹ Department of Mathematics, Changzhou College of Information Technology, Changzhou 213164, People's Republic of China
- ² Quantum Physics and Magnetism Team, LPMC, Faculty of Science Ben M'sik, Casablanca Hassan II University, Casablanca, Morocco
- ³ Department of Mathematics, University of Management and Technology, Sialkot Campus, Lahore, Pakistan
- ⁴ L. N. Gumilyov Eurasian National University, Astana 010008, Kazakhstan
- ⁵ Ratbay Myrzakulov Eurasian International Centre for Theoretical Physics, Astana 010009, Kazakhstan
- ⁶ Department of Physics, Zhejiang Normal University, Jinhua 321004, People's Republic of China

Received: 11 May 2023 / Accepted: 19 June 2023 © The Author(s) 2023

Abstract We propose a logarithmic parametrization form of energy density for the scalar field dark energy in the framework of the standard theory of gravity, which supports the necessary transition from the decelerated to the accelerated behavior of the Universe. The model under consideration is constrained by available observational data, including cosmic chronometers data-sets (CC), Baryonic Acoustic Oscillation (BAO) data-sets, and Supernovae (SN) datasets, consisting of only two parameters α and β . The combined CC+BAO+SN data-sets yields a transition redshift of $z_{tr} = 0.79^{+0.02}_{-0.02}$, where the model exhibits signature-flipping and is consistent with recent observations. For the combined data-sets, the present value of the deceleration parameter is calculated to be $q_0 = -0.43^{+0.06}_{-0.06}$. Furthermore, the analysis yields constraints on both the parameter density value for matter and the present value of the Hubble parameter, with values of $\Omega_{m0} = 0.25849^{+0.00026}_{-0.00025}$ and $H_0 = 67.79^{+0.59}_{-0.59}$ km/s/Mpc, respectively, consistent with the results obtained from Planck 2018. Finally, the study investigates how the mass of a black hole evolves over time in a Universe with both matter and dark energy. It reveals that the black hole mass increases initially but stops increasing as dark energy dominates.

Published online: 27 July 2023

1 Introduction

In recent years, cosmological observational data from various probes such as Type Ia supernovae (SN) [1,2], BAO [3,4], Cosmic Microwave Background (CMB) [5,6], Large Scale Structure (LSS) [7,8], and recent Planck collaboration [9] have revealed a startling discovery that has challenged our understanding of the Universe. The expansion of the Universe does not appear to be slowing as expected but rather accelerating at an alarming rate. This unexpected behavior has been attributed to an exotic and poorly understood force known as Dark Energy (DE). DE is a mysterious kind of energy that has a repulsive force that counteracts the attractive force of gravity. This strange phenomenon is supposed to be responsible for the accelerating expansion of the Universe, which was first observed in the late 1990s [1,2]. Despite numerous efforts, the nature of DE remains a mystery and continues to baffle cosmologists and theorists alike. The discovery of DE has transformed our view of the Universe, and cosmologists have offered various ideas to explain its nature and origin, despite its lack of comprehension.

Generally, to address the issue at hand, there are two possible approaches that could be pursued. The first involves modifying the energy–momentum tensor, which may be responsible for producing an anti-gravitational force that drives the expansion of the Universe. The second approach involves modifying the geometry component of the Einstein–Hilbert (EH) action, which is equivalent to changing the General Theory of Relativity (GR) [10–13]. In fact, these two approaches aim to provide alternative explanations for the accelerating expansion of the Universe, which is a phenomenon that can-



⁷ New Uzbekistan University, Mustaqillik Ave. 54, Tashkent 100007, Uzbekistan

^a e-mail: sdliuyongedu@163.com

^b e-mail: pr.mouhssine@gmail.com

ce-mail: adnanmalik_chheena@yahoo.com

de-mail: nmyrzakulov@gmail.com

e e-mail: gmustafa3828@zjnu.edu.cn (corresponding author)

670 Page 2 of 14 Eur. Phys. J. C (2023) 83:670

not be accounted for by classical Newtonian mechanics or the original version of GR.

The cosmological constant (Λ) is by far the most simple and widely accepted candidate. The cosmological constant is a mathematical term developed by Albert Einstein in his GR. It represents a constant energy density that is dispersed uniformly over space-time, and it has an equation of state (EoS) parameter $\omega_{\Lambda} = -1$. This value of ω_{Λ} suggests that the cosmological constant has a negative pressure that produces a repulsive force i.e. $p_{\Lambda} = -\rho_{\Lambda}$, which is assumed to be responsible for the Universe's observed acceleration. Although the cosmological constant has been presented as a candidate for DE, cosmologists are divided on the subject. Some researchers claim that the theoretically expected value of the cosmological constant is much larger than the observed value (fine-tuning problem) [14,15], implying that it may not be the accurate explanation for DE. Others suggest that the cosmological constant is a manifestation of a more complicated and dynamic phenomenon. Therefore, cosmologists have developed a class of models known as dynamical DE models to address these challenges [16–18]. According to these ideas, the DE density is not constant but varies over time, with a rate of change that depends on the evolution of the Universe. These models can better explain observable features of the Universe, such as the acceleration of its expansion, by enabling the DE density to vary dynamically. Dynamical DE models come in various forms, including scalar field models, modified gravity models, and models based on extra dimensions. While each model has its unique features and predictions, they all share the common goal of resolving the difficulties associated with the cosmological constant model. One of the most popular and widely accepted forms of DE is the quintessence scalar field ϕ with EoS $\omega > -1$ [19,20], which is a type of scalar field that serves as a dynamical quantity with a variable density in space-time. Unlike the cosmological constant model, which assumes a constant energy density for DE. Depending on the ratio of its kinetic energy (KE) to potential energy (PE), the quintessence scalar field can be either attractive or repulsive. If the KE is larger than the PE, the scalar field is repulsive and causes the Universe's accelerated expansion. When the PE exceeds the KE, the scalar field attracts and slows the expansion of the Universe. In other terms, if the KE of the scalar field is very small in comparison to PE i.e. $\frac{\phi}{2} \ll V(\phi)$, acceleration in the Universe can be predicted [21-24]. In addition, a number of dynamical DE models exist, including phantom with EoS $\omega < -1$ [25,26], k-essence [27,28], Chaplygin gas model [29–31], tachyon [32], fermion fields [33] and generalized scalar-fermion fields (g-essence) [34].

Recently, Singh et Nagpal [35], has explored the properties and behavior of DE in the Friedmann-Lemaître-Robertson-Walker (FLRW) cosmology using the EDSFD parametriza-

tion. The EDSFD model, which describes the evolution of a scalar field over time, is used to investigate the large-scale evolution of the Universe and the properties of DE. The authors presented analytical and numerical solutions for the EDSFD model and analyze its behavior under different conditions. Pacif et al. [36] used a scalar field source to examine late-time acceleration in the Universe. The authors investigated the observational constraints on the scalar field model and use statefinder diagnostics to analyze the properties of the scalar field. Their results suggest that the scalar field model is consistent with observational data and could provide a viable explanation for the late-time acceleration of the Universe. Moreover, Bairagi [37] examined the properties of DE models in the context of non-canonical scalar fields in the framework of Einstein-Aether Gravity. The author proposed parametrizations of the DE model that can be used to study the evolution of the Universe and investigate the properties of the non-canonical scalar field. Debnath and Bamba [38] investigated the behavior of DE models in a D-dimensional fractal Universe. The authors considered a non-canonical scalar field in the background of the Universe and propose several parametrizations to model the DE. Kar et al. [39] investigated the relationship between two theoretical frameworks in physics, namely the Dirac-Born-Infeld scalar field DE model and f(Q) gravity. The authors investigated how the coupling between these two models affects the mass accretion of condensed bodies. Sharma, et al. [40] investigated the behavior of the scalar field models of Barrow holographic DE in the context of f(R, T) gravity.

Motivated by the previous discussions, we consider the parametric reconstruction approach to investigate the behavior of the DE model within the framework of GR while considering the presence of the scalar field. This approach involves finding an appropriate parameterization of the cosmological parameters that can accurately represent the evolution of the Universe and its components, such as DE and dark matter, over time [41–43]. In this work, we have investigated a parametrization of scalar field energy density ρ_{ϕ} as a logarithmic function of redshift in flat FLRW spacetime (Sect. 3 studied the fundamental features of the specified ρ_{ϕ}), causing a phase transition from early deceleration to present cosmic acceleration. The model parameters are constrained using the cosmic chronometers (CC), BAO, and SN Ia data-sets. Further, in many cosmological models, the fate of black holes in a Universe filled with DE is still a topic of debate [44–46]. Thus, it is important to have a comprehensive understanding of these astrophysical objects and their behavior throughout the evolution of the Universe [47]. This paper aims to investigate the effect of the accretion process of scalar field DE on black holes in a spatially flat FLRW Universe. The paper is presented as follows: The basic equations of GR coupling with the scalar field are presented in Sect. 2. In Sect. 3, we obtain the cosmological solutions using a loga-



Eur. Phys. J. C (2023) 83:670 Page 3 of 14 670

rithmic parametrization of the scalar field energy density and then derive the corresponding cosmological parameters. In Sect. 4, we employ the combined CC+BAO+SN data-sets to obtain the best-fit values of model parameters. Moreover, we investigate the behavior of cosmological parameters for model parameter values constrained by observational data-sets. In Sect. 5, We use statefinder diagnostic to distinguish our scalar field cosmological model from other DE models. Further in Sect. 6, we investigate the evolution of black hole mass. Finally, we discuss and reach a conclusion on our findings in Sect. 7.

Throughout the paper, we have adopted the convention of setting $8\pi G = c = 1$.

2 Basic equations of the model

The gravitational interactions in GR theory are governed by the following action,

$$S_{EH} = -\int \frac{1}{2}R\sqrt{-g}d^4x + \int L_m\sqrt{-g}d^4x,$$
 (1)

where R and L_m represent the Ricci scalar and the matter Lagrangian density, respectively. The determinant of the metric is represented by g.

The Einstein field equations for the GR theory, derived by varying the action (1) with respect to the metric tensor $g_{\mu\nu}$, are given by

$$R_{\mu\nu} - \frac{1}{2} g_{\mu\nu} R = T_{\mu\nu}, \tag{2}$$

where $T_{\mu\nu}$ is the energy–momentum tensor for the perfect type of fluid described by

$$T_{\mu\nu} = \frac{-2}{\sqrt{-g}} \frac{\delta\left(\sqrt{-g}L_m\right)}{\delta g^{\mu\nu}}.$$
 (3)

Taking into consideration the spatial isotropy and homogeneity of the Universe. Here, we presume the flat FLRW metric which represents a four-dimensional space-time that is both homogeneous, in the sense that it has the same properties at each and every point in space, and isotropic, in the sense that it appears the same in all directions. This assumption allows us to model the Universe's large-scale structure and study the evolution of its geometry through time,

$$ds^{2} = dt^{2} - a^{2}(t)[dx^{2} + dy^{2} + dz^{2}],$$
(4)

where a(t) is the scale factor used to estimate cosmic expansion at time t. The Ricci scalar derived corresponding to the above line element is $R=-6(\dot{H}+2H^2)$, where $H=\frac{\dot{a}}{a}$ is the Hubble parameter. We assumed a flat geometry in our analysis because it is a natural prediction of the inflationary paradigm and is also supported by various cosmological observations, including the CMB measurements [5,6] and

the LSS surveys [7,8]. Further, a flat universe has the advantage of being the simplest and most economical model, as it requires only one more parameter than the base ΛCDM model.

The energy–momentum tensor for a perfect fluid, which will be assumed here, is written in a form that takes into account the fluid's energy density, pressure, and velocity. This tensor is a key notion in GR that defines how matter and energy are distributed throughout space-time. When dealing with a perfect fluid, the energy–momentum tensor reduces to a diagonal form, with each component corresponding to a different physical quantity of the fluid. This tensor is crucial in predicting the behavior of astrophysical objects such as stars, galaxies, and even the entire Universe. The energy–momentum tensor is, $T_{\mu\nu}^m = (\rho_m + p_m)u_\mu u_\nu - p_m g_{\mu\nu}$, where ρ_m and p_m are respectively the energy density and pressure of matter.

The Friedmann equations, which explain the dynamics of the Universe in GR theory, are written as,

$$3H^2 = \rho_m,\tag{5}$$

and

$$2\dot{H} + 3H^2 = -p_m. {(6)}$$

The action of the scalar field is given by a mathematical expression that illustrates how the scalar field interacts with gravity. The scalar field is a hypothetical field that has been postulated to explain numerous physics phenomena, such as DE, inflation, and the Higgs mechanism. The action of the scalar field is a fundamental concept in scalar-tensor theories of gravity, which attempt to generalize Einstein's theory of GR. In this context, the scalar field plays a crucial role in modifying the strength of the gravitational force, leading to a rich variety of physical phenomena. The action of the scalar field (or quintessence model) is usually written as a function of the scalar field itself, and its derivatives,

$$S_{\phi} = \left[\frac{1}{2}\partial_{\mu}\phi\partial^{\mu}\phi - V(\phi)\right]\sqrt{-g}d^{4}x,\tag{7}$$

where ϕ is the scalar field and $V(\phi)$ is the scalar field potential.

Moreover, the action S_{ϕ} varies with respect to the scalar field, leading to the Klein–Gordon equation for metric (4) as,

$$\ddot{\phi} + 3H\dot{\phi} + V'(\phi) = 0,$$
 (8)

where $V'(\phi) = \frac{dV}{d\phi}$.

Hence, the energy-momentum tensor of the scalar field is derived as.

$$T^{\phi}_{\mu\nu} = (\rho_{\phi} + p_{\phi})u_{\mu}u_{\nu} - p_{\phi}g_{\mu\nu}, \tag{9}$$



670 Page 4 of 14 Eur. Phys. J. C (2023) 83:670

where ρ_{ϕ} and p_{ϕ} are respectively the energy density and pressure of the scalar field, given by [48,49]

$$\rho_{\phi} = \frac{1}{2}\dot{\phi}^2 + V(\phi), \qquad (10)$$

$$p_{\phi} = \frac{1}{2}\dot{\phi}^2 - V(\phi). \tag{11}$$

Here, the potential energy $V(\phi)$ and kinetic energy $\frac{\dot{\phi}^2}{2}$ are scalar field functions that correspond to each pair of (t, x) in space-time.

In addition, the scalar curvature coupling, which couples the scalar field to the Ricci curvature scalar, is commonly used to introduce the coupling between the scalar field and the gravitational field. This term changes the gravitational constant, resulting in a change to the Einstein equations. The coupled action can be expressed as,

$$S = S_{EH} + S_{\phi},$$

$$= -\int \frac{1}{2\kappa} R \sqrt{-g} d^4 x + \int L_m \sqrt{-g} d^4 x$$

$$+ \left[\frac{1}{2} \partial_{\mu} \phi \partial^{\mu} \phi - V(\phi) \right] \sqrt{-g} d^4 x. \tag{12}$$

Hence, for a general scalar field with the matter as the source, the Friedmann equations can be rewritten as,

$$3H^2 = \rho_{eff},\tag{13}$$

and

$$2\dot{H} + 3H^2 = -p_{eff},\tag{14}$$

where $\rho_{eff} = \rho_m + \rho_{\phi}$ and $p_{eff} = p_m + p_{\phi}$ are the effective, total energy density, and pressure, respectively. Here, we suppose that the total of the energy and matter included in the Universe is made up of two types of fluid, one of which corresponds to non-relativistic matter or pressure-less cold dark matter $(p_m = 0)$ and the other a scalar field, which works as a candidate for dynamical DE (varies with time t) and represents cosmic acceleration in late time.

The continuity equation is written as,

$$\dot{\rho}_m + 3\rho_m H + \dot{\rho}_\phi + 3(\rho_\phi + p_\phi) H = 0.$$
 (15)

Now, we consider that matter and scalar field are both conserved. Hence, the conservation equations for matter and scalar field are derived as,

$$\dot{\rho}_m + 3\rho_m H = 0,\tag{16}$$

$$\dot{\rho}_{\phi} + 3\left(\rho_{\phi} + p_{\phi}\right)H = 0. \tag{17}$$

Solving Eq. (16), we obtain the solution for the matterenergy density ρ_m as,

$$\rho_m = \rho_{m0}a^{-3},\tag{18}$$



preted as the current value of the energy density of the matter. Also, using Eq. (17), we obtain

$$\dot{\rho}_{\phi} = -3H \left(1 + \omega_{\phi} \right) \rho_{\phi},\tag{19}$$

where ρ_{m0} is an arbitrary integration constant and is inter-

where $\omega_{\phi}=\frac{p_{\phi}}{\rho_{\phi}}$ represents the EoS (Equation of State) parameter of the scalar field ϕ .

Using Eq. (17), the EoS parameter can be calculated as,

$$\omega_{\phi} = -1 - \frac{1}{3H} \left(\frac{\dot{\rho}_{\phi}}{\rho_{\phi}} \right), \tag{20}$$

where the dot represents the derivative with respect to cosmic time t.

3 The cosmological model

To solve a system of Eqs. (13) and (14) that comprises just two independent equations with three unknowns H, ρ_{ϕ} and p_{ϕ} , we require some extra constraint equations. Investigating models beyond the cosmological constant is essential since the cosmological constant alone cannot adequately explain the Universe's accelerating expansion. One method for investigating these models is to explicitly parametrize the EoS parameter or the energy density. In the context of DE, the EoS parameter represents the relationship between pressure and energy density. The EoS parameter is supposed to be constant across time in the standard cosmological model, with a value of -1 for the cosmological constant. However, allowing the EoS value to change over time can give insight into the underlying physics of DE. The Chevallier-Polarski-Linder (CPL) parametrization is a simple two-parameter model which may capture deviations from a constant EoS value [50,51]. Much more complicated parametrizations, such as the Jassal-Bagla-Padmanabhan (JBP) parametrization [52,53], the logarithmic parametrization [54,55], the BA parametrization [56], can also be used to investigate DE scenarios beyond the cosmological constant. Another method is to parametrize the energy density of DE as a function of redshift z (or equivalently, cosmic time t). This may be accomplished using a variety of ways, including polynomial expansions and principal component analysis [35,57-60]. These approaches can shed light on the behavior of DE during various cosmic epochs. Here, we assume that the energy density for the scalar field is appropriately parametrized as a source of DE in the form,

$$\rho_{\phi}(z) = \rho_{c0} \log (\alpha + \beta z), \qquad (21)$$

where α and β are constants, and ρ_{c0} is the current critical density of the Universe. These constants can be estimated from observational data-sets. The specific choice of a logarithmic energy density for the scalar field is motivated by



Eur. Phys. J. C (2023) 83:670 Page 5 of 14 670

several reasons. Firstly, logarithmic potentials (or densities) have been explored in the context of scalar fields in various high-energy physics theories and cosmological models. For example, logarithmic potentials can arise naturally in the framework of supersymmetry or string theory, where they can emerge as effective potentials in certain limits or as the result of symmetry breaking mechanisms [61–63]. While there is no direct theoretical prediction for the specific logarithmic potential used in our study, it is motivated by the potential relevance and prevalence of logarithmic potentials in the broader context of high-energy physics. Secondly, the logarithmic parametrization allows for a flexible and versatile description of the scalar field's energy density. By introducing logarithmic dependence, the parametrization captures potential deviations from more commonly used functional forms and can account for different behaviors and features of the scalar field [38]. It is important to note that our aim is not to claim a specific high-energy physics theory that predicts the exact form of the logarithmic potential used in Eq. (21). Rather, we adopt this parametrization as a phenomenological approach to investigate the behavior and implications of the scalar field dark energy model. It serves as a tool to explore the compatibility of the model with observational data and to gain insights into the dynamics of DE. In addition, the relationship between redshift z and scale factor a(t)is defined by the formula $a(t) = \frac{a_0}{(1+z)}$, where $a_0 = 1$ is the present value of scale factor, which leads to the relationship: $\dot{H} = -(1+z) H(z) \frac{dH(z)}{dz}$. Using this relationship, we can express the energy density of matter field ρ_m as a function of redshift z,

$$\rho_m(z) = \rho_{m0} (1+z)^3. \tag{22}$$

From Eqs. (13), (21), and (22), we obtain

$$3H^2 = \rho_{m0} (1+z)^3 + \rho_{c0} \log (\alpha + \beta z).$$
 (23)

Now, we introduce the dimensionless density parameter, which is a measure of the total density of the Universe relative to the critical density ρ_c , i.e. $\Omega = \frac{\rho}{\rho_c}$, where $\rho_c = 3~H^2$ is defined as the density necessary for the Universe to have a flat geometry (i.e., zero curvature). Using Eq. (23), the dimensionless Hubble parameter E(z) in terms of matter density parameter can be written as,

$$E^{2}(z) = \frac{H^{2}(z)}{H_{0}^{2}} = \Omega_{m0} (1+z)^{3} + \log (\alpha + \beta z), \qquad (24)$$

where $\Omega_{m0} = \frac{\rho_{m0}}{3H_0^2}$ and H_0 are the present values of the matter density and Hubble (i.e. at z=0) parameters, respectively. Equation (24) introduces a logarithmic correction to the DE term, which modifies the behavior of DE as the Universe evolves. This modification is a deviation from the standard Λ CDM model, which is the currently accepted standard model of cosmology and is intended to account for the possi-

bility of new physics beyond the cosmological constant. The cosmological constant Λ is a constant term that does not vary with time or the expansion of the Universe. However, the logarithmic correction introduces a dependence on the Hubble parameter, which means that the DE term can vary as the Universe evolves. For Λ CDM model ($\omega_{\phi}=-1$), in the absence of a scalar field, the general formula for the expansion relation (24) is given directly as, $E^2(z) = \Omega_{m0} (1+z)^3 + \Omega_{\Lambda}$, where $\Omega_{\Lambda} = \frac{\Lambda}{3H_0^2}$. Moreover, for z=0, we can establish an extra constraint on the parameters as $\alpha=\exp(1-\Omega_{m0})$. This reduces the model's parameters to three i.e. H_0 , Ω_{m0} , and β , which will be constrained using the most recent cosmological observational data-sets. For Λ CDM model, the extra constraint is given as $\Omega_{m0}+\Omega_{\Lambda}=1$.

The deceleration parameter q(z) is a dimensionless quantity that measures the acceleration of the expansion of the Universe. It is defined as

$$q(z) = -\frac{\ddot{a}(z) a(z)}{\dot{a}^{2}(z)}.$$
 (25)

The deceleration parameter q(z) determines whether the Universe's expansion is accelerating or decelerating. If q < 0, the Universe is undergoing accelerated expansion, which indicates that the rate of expansion is accelerating throughout time. This scenario is commonly associated with the presence of DE, a component that creates negative pressure and accelerates the expansion of the Universe. On the other hand, if q > 0, then the expansion rate of the Universe is decreasing over time. This means that the Universe is decelerating, which can be caused by the presence of matter or radiation, both of which create positive pressure and resist the Universe's expansion. It is interesting to note that the deceleration parameter q(z) can also be represented in terms of the dimensionless Hubble parameter, as shown below,

$$q(z) = -1 + \frac{(1+z)}{E(z)} \frac{dE(z)}{dz}.$$
 (26)

Using Eqs. (24) and (26), we get

$$q(z) = -1 + \frac{(1+z)\left[3\Omega_{m0}(1+z)^2 + \frac{\beta}{\alpha+\beta z}\right]}{2\left[\Omega_{m0}(1+z)^3 + \log(\alpha+\beta z)\right]}.$$
 (27)

Using Eq. (20), the EoS parameter for the scalar field can be written in terms of redshift z as,

$$\omega_{\phi}(z) = -1 + \frac{\beta(1+z)}{3(\alpha + \beta z)\log(\alpha + \beta z)}.$$
 (28)

Hence, the effective EoS parameter for our model is,

$$\omega_{eff} = \frac{p_{eff}}{\rho_{eff}} = \frac{p_{\phi}}{\rho_m + \rho_{\phi}},\tag{29}$$



670 Page 6 of 14 Eur. Phys. J. C (2023) 83:670

where p_{eff} and ρ_{eff} represent the total pressure and energy density of the Universe, respectively. So we have

$$\omega_{eff}(z) = \frac{\beta(1+z) - 3(\alpha + \beta z)\log(\alpha + \beta z)}{3(\alpha + \beta z)\left[\Omega_{m0}(1+z)^3 + \log(\alpha + \beta z)\right]}.$$
 (30)

The density parameters Ω_m and Ω_{ϕ} for matter and scalar field in terms of z are obtained as,

$$\Omega_m(z) = \frac{\rho_m}{3H^2} = \frac{\Omega_{m0}(1+z)^3}{\log(\alpha+\beta z) + \Omega_{m0}(1+z)^3},$$
 (31)

and

$$\Omega_{\phi}(z) = \frac{\rho_{\phi}}{3H^2} = \frac{\log(\alpha + \beta z)}{\log(\alpha + \beta z) + \Omega_{m0}(1+z)^3},$$
 (32)

respectively.

From Eqs. (10), (11), (13) and (14), the expressions for the potential energy $V(\phi)$ and kinetic energy $\frac{\dot{\phi}^2}{2}$ of the scalar field are obtained as,

$$V(\phi) = \frac{H_0^2}{2} \left[6\log(\alpha + \beta z) - \frac{\beta(1+z)}{\alpha + \beta z} \right],\tag{33}$$

and

$$\frac{\dot{\phi}^2}{2} = \frac{\beta H_0^2(z+1)}{2(\alpha + \beta z)}.$$
 (34)

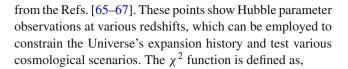
respectively. The model described in Eq. (24) is heavily influenced by its parameters $(H_0, \Omega_{m0}, \beta)$, which dictate its behavior and cosmological properties. To better understand the implications of this model, we analyze recent observational data-sets in the next section. Specifically, they aim to constrain the values of key parameters $(H_0, \Omega_{m0}, \beta)$ and examine how this affects the behavior of cosmological parameters.

4 Data fittings and numerical results

To examine the validity of this scenario, we employ observational data-sets from Hubble measurements, BAO, and pantheon SNIa samples integrated with other SNIa data points. In this section, we'll go through how we use these data-sets. To adapt the data-sets, we employ Bayesian statistical analysis and the emcee package [64] to perform a Markov chain Monte Carlo (MCMC) simulation.

4.1 Cosmic chronometer (CC) data-sets

The χ^2 function is a statistical tool used in cosmology to determine the best-fit values for the parameters of a given cosmological model based on observational data. In this case, we are considering Hubble parameter measurements derived from the differential age (DA) method, which is also known as CC data-sets. To be more exact, we are using 31 points



$$\chi_{CC}^{2} = \sum_{i} \frac{[H(\theta, z_{i}) - H_{obs}(z_{i})]^{2}}{\sigma(z_{i})^{2}},$$
(35)

where i runs over the 31 data points, $H(\theta_s, z_i)$ denotes the predicted value of the Hubble parameter at redshift z_i for a given set of cosmological parameters $\theta = (H_0, \Omega_{m0}, \beta)$, $H_{obs}(z_i)$ denotes the observed value of the Hubble parameter at redshift z_i , and $\sigma(z_i)$ denotes the uncertainty in the measurement of H_i . The goal is to find the values of θ that minimize the value of χ^2_{CC} . Typically, an MCMC approach is used, which explores the parameter space and determines the regions with the greatest likelihood given the data.

4.2 Baryon acoustic oscillations (BAO) data-sets

BAOs are a feature of the large-scale structure of the Universe that emerge from primordial density perturbations in the baryon-photon plasma in the early Universe. These perturbations produced pressure waves, which propagated through the plasma until the Universe became transparent to photons, a process known as recombination. At this point, the pressure waves imprinted a characteristic scale on the distribution of matter, which can still be seen in the clustering of galaxies today. BAO emerge as peaks in the cosmic microwave background radiation power spectrum and in the distribution of galaxies on large angular scales. We can deduce the characteristic scale of the BAO by measuring the position of these peaks, which is connected to the sound horizon at recombination and serves as a standard ruler for cosmic distance measurements. In this regard, we use BAO data-sets from several surveys, including the Six Degree Field Galaxy Survey (6dFGS), the Sloan Digital Sky Survey (SDSS), and the LOWZ samples of the Baryon Oscillation Spectroscopic Survey (BOSS) [68–70]. These studies have yielded precise measurements of the positions of the BAO peaks in the clustering of galaxies at various redshifts, allowing us to constrain the expansion history of the Universe and test various cosmological scenarios. This work examines six points of BAO data-sets as well as the cosmology stated below,

$$d_A(z) = \int_0^z \frac{dy}{H(y)},\tag{36}$$

$$D_{v}(z) = \left[\frac{d_{A}^{2}(z)z}{H(z)}\right]^{1/3},$$
(37)

where $d_A(z)$ is the comoving angular diameter distance, and D_v is the dilation scale. Moreover, the χ^2 function for BAO



Eur. Phys. J. C (2023) 83:670 Page 7 of 14 670

data-sets is defined as,

$$\chi_{BAO}^2 = X^T C_{BAO}^{-1} X. (38)$$

Here, X depends on the considered survey and C_{BAO}^{-1} is the inverse covariance matrix [70].

4.3 Type Ia supernova (SN Ia) data-sets

SN Ia are one of the most significant cosmic probes used to investigate the nature of DE and the Universe's accelerating expansion. These SN are assumed to be the consequence of a white dwarf star exploding in a binary system, and they have a highly distinctive light curve, making them great "standard candles" for estimating cosmic distances. By comparing the observed luminosity of SN Ia to their predicted intrinsic luminosity, we can determine their distance from us and chart the expansion history of the Universe. This approach has been widely employed in modern cosmology and has produced significant evidence for the presence of DE, the enigmatic component responsible for the Universe's accelerating expansion. In this perspective, the Pantheon collection of SN Ia is an especially valuable data-sets, with 1048 data points spanning a wide range of redshifts, from 0.01 to 2.26. The Pantheon sample is constructed from the DE Survey and the Supernova Legacy Survey, among other sources, and has been extensively calibrated to eliminate systematic errors and increase the accuracy of distance estimations [71,72].

The χ^2 function for SN data-sets is defined as,

$$\chi_{SN}^2 = \sum_{i,j=1}^{1048} \Delta \mu_i \left(C_{SN}^{-1} \right)_{ij} \Delta \mu_j, \tag{39}$$

where $\Delta \mu_i = \mu_{th} - \mu_{obs}$ represents the difference between the observational and theoretical distance modulus, and C_{SN}^{-1} denotes the data's inverse covariance matrix. In addition, we define $\mu = m_B - M_B$, where m_B represents the measured apparent magnitude at a certain redshift and M_B represents the absolute magnitude. The nuisance parameters in the previous equation were calculated using a new approach called as BEAMS with Bias Corrections (BBC) [73]. The theoretical value is calculated as,

$$\mu_{th}(z) = 5log_{10} \frac{d_L(z)}{1Mpc} + 25, \tag{40}$$

$$d_L(z) = (1+z) \int_0^z \frac{dy}{H(y,\theta)},$$
(41)

where $d_L(z)$ represents the luminosity distance.

4.4 CC+BAO+SN data-sets

To perform the combined data-sets: CC, BAO, and SN samples, we employ the total joint χ^2 function as, χ^2_{total} =

 $\chi_{CC}^2 + \chi_{BAO}^2 + \chi_{SN}^2$. The best-fit values of the model parameters can be estimated by minimizing the corresponding χ^2 value, which is analogous to the maximum likelihood analvsis. By using the aforementioned combined CC+BAO+SN data-sets, Fig. 1 depicts the statistical findings for the model with $1 - \sigma$ and $2 - \sigma$ likelihood contours. Table 1 also corresponds to the values of the parameter space estimated from the combined data-sets. Figures 2 and 3 depict the error bar plots for the considered model and the ACDM or standard cosmological model, with matter density parameter $\Omega_m^0 = 0.315 \pm 0.007$ and $H_0 = 67.4 \pm 0.5$ km/s/Mpc [9]. So, as seen in the figures, our model closely matches the observed data. In this study, we have combined data-sets from three different observational techniques, namely, CC, BAO, and SN data-sets, to estimate the current value of H_0 at z = 0. Our analysis yielded a value of $H_0 = 67.79^{+0.59}_{-0.59}$ km/s/Mpc, with a statistical uncertainty of ± 0.59 km/s/Mpc. This is in agreement with the recent findings of Aubourg et al. [74], who also utilized a combination of BAO measurements, CMB data, and a reanalysis of SN data to constrain cosmological parameters and test DE models. Remarkably, our results align with their outcomes, further supporting the robustness of our analysis. Notably, our approach is modelindependent, allowing us to obtain consistent measurements of the present value of the Hubble parameter H_0 that is fully in line with the results from the Planck-2018 study on the standard cosmological model (ACDM) [9]. Moreover, the parameterization method has been employed in various DE models to obtain a comparable value for the Hubble parameter H_0 [75–77].

4.5 The model's cosmological parameters and their behavior

The deceleration parameter plays a fundamental role in understanding the dynamics and evolution of the Universe. By studying the rate at which the Universe is expanding, we can learn about its past and future behavior. Equation (27) used to calculate the deceleration parameter contains three parameters that are constrained by observational data. With these numerical data, we can examine the evolution of the deceleration parameter and draw predictions about the Universe's expansion rate. This knowledge can help us better comprehend the fundamental features of the Universe. Furthermore, investigating the deceleration parameter might help us assess the validity of our cosmological model. Whereas the negative value of q represents the accelerating phase, the positive value of q represents the decelerating phase. From Fig. 4, the deceleration parameter q varies with z from positive to negative. This shows a transition from early deceleration q > 0 to the Universe's current acceleration q < 0. The transition redshift is $z_{tr} = 0.79^{+0.02}_{-0.02}$ corresponding to the combined CC+BAO+SN data-sets



670 Page 8 of 14 Eur. Phys. J. C (2023) 83:670

Fig. 1 The curves for the $1 - \sigma$ and $2 - \sigma$ confidence levels can be observed for the model parameters H_0 , Ω_{m0} , and β , when using the CC+BAO+SNdata-sets

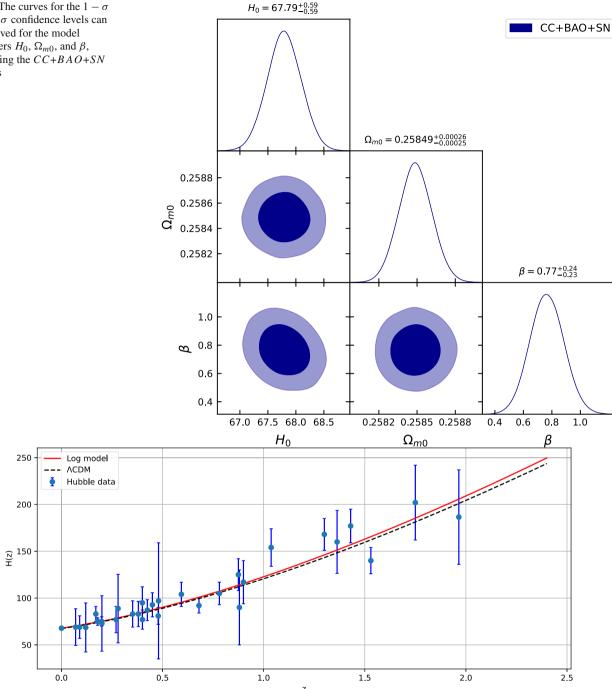


Fig. 2 The variation of Hubble parameter H(z) concerning redshift z can be observed through the graph. The black dashed line displays the ACDM model, while the red line represents the logarithmic model curve. The blue dots in the graph depict error bars

Table 1 The best-fit values for the parameter space can be determined by utilizing the combined CC+BAO+SN data-sets

Parameters	H_0	Ω_{m0}	$\alpha = \exp\left(1 - \Omega_{m0}\right)$	β	q_0	z_{tr}	ω_0
Priors	(60, 80)	(0, 1)	_	(-10, 10)	_	_	_
CC + BAO + SN	67.79 ± 0.59	$0.25849^{+0.00026}_{-0.00025}$	$2.0991^{+0.00054}_{-0.00052}$	$0.77^{+0.24}_{-0.23}$	$-0.43^{+0.06}_{-0.06}$	$0.79^{+0.02}_{-0.02}$	$-0.84^{+0.06}_{-0.05}$



Eur. Phys. J. C (2023) 83:670 Page 9 of 14 670

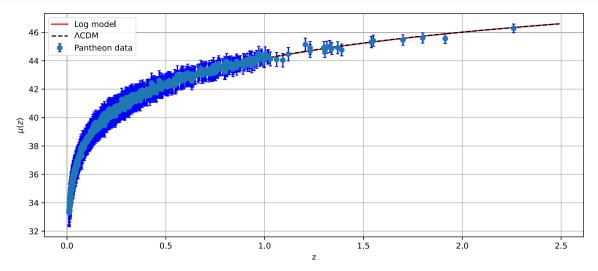


Fig. 3 The variation of distance modulus $\mu(z)$ concerning redshift z can be observed through the graph. The black dashed line displays the Λ CDM model, while the red line represents the logarithmic model curve. The blue dots in the graph depict error bars

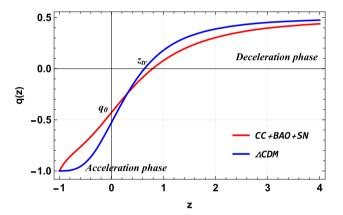


Fig. 4 The plot shows the relation between the deceleration parameter (q) and redshift (z) using the values constrained from the combined CC+BAO+SN data-sets. The figure also includes a comparison between our model and the ΛCDM

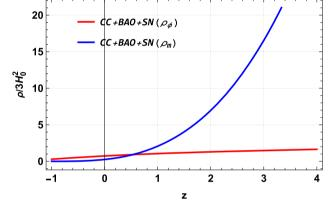


Fig. 5 The plot shows the relation between the densities of scalar field DE and matter (ρ_{ϕ} and ρ_{m}) and redshift (z) using the values constrained from the combined CC+BAO+SN data-sets

[78–80]. The present value of the deceleration parameter is $q_0 = -0.43^{+0.06}_{-0.06}$. Recently, in a study by Capozziello et al. [77], an empirical value of the deceleration parameter q_0 was determined to be -0.56 with a statistical uncertainty of ± 0.04 . This finding highlights the significance of q_0 in understanding the dynamics of the Universe. In addition, several other empirical values of q_0 in the vicinity of the results obtained in our analysis can be found in the references provided [58,59,81].

According to Fig. 5, the densities of matter and scalar field DE decrease as the Universe expands. In late time, the matter density approaches zero, while the scalar field DE density approaches a minimal value. The decrease in the matter and scalar field DE densities as the Universe expands is due to energy conservation in GR. The idea that matter density tends to zero in the late Universe has important consequences for

the Universe's future evolution. The Universe will grow progressively dark and cold when there is no matter left to form new stars or galaxies, a condition called the "heat death" of the Universe. This scenario results from the second law of thermodynamics, which states that entropy, or disorder, can constantly rise over time. In addition, since scalar field DE density tends to have a small value means that the Universe can continue to expand at an accelerating rate in the future. This is known as the "big rip" scenario, in which the Universe's expansion grows so rapidly that it pulls apart all matter, including galaxies and stars.

In this context, the EoS parameter is a good tool for describing the Universe's behavior in terms of its expansion rate. The EoS parameter combines the pressure (p) and energy density (ρ) of the cosmic fluid and is defined as $\omega = p/\rho$. Depending on the nature of the cosmic fluid, the EoS parameter ω can have different values. For non-



670 Page 10 of 14 Eur. Phys. J. C (2023) 83:670

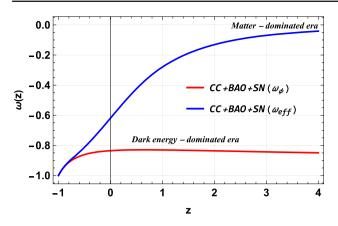


Fig. 6 The plot shows the relation between the EoS parameter (ω_{ϕ} and ω_{eff}) and redshift (z) using the values constrained from the combined CC+BAO+SN data-sets

relativistic matter, such as dark matter, $\omega=0$. In addition, $\omega=\frac{1}{3}$ in the case of relativistic matter, such as radiation. The value of the EoS parameter ω can be used to classify the Universe's decelerating and accelerating behavior. There are three possible eras for a Universe with positive acceleration:

- Quintessence era: $-1 < \omega < -\frac{1}{3}$,
- Phantom era: $\omega < -1$,
- Cosmological constant era: $\omega = -1$.

From Fig. 6, it is seen that both the EoS parameter for the scalar field and the effective EoS parameter exhibit accelerating behavior. The effective EoS parameter begins in the matter-dominated region and progresses through the quintessence phase before reaching a constant value in the cosmological constant region. While the EoS parameter for the scalar field shows the behavior of the quintessence throughout the cosmic evolution as expected and tends to the cosmological constant in the future, which leads to behavior similar to the effective EoS parameter. As mentioned in Sect. 1, the literature extensively discusses the quintessence behavior of DE in the presence of a scalar field source, employing various parameterizations. In our study, we have substantiated this quintessence behavior by determining the current values of the scalar field EoS parameter. The constrained values of the model parameters correspond to $\omega_0 = -0.84^{+0.06}_{-0.05}$. This result provides strong evidence for the quintessence nature of DE and aligns with previous findings in the field [82,83]. In previous studies, Singh and Nagpal (2020) explored the behavior of the EoS for DE using the EDSFD parametrization, finding a range of $-1 < \omega_0 < -0.2$. On the other hand, Debnath and Bamba [38] investigated different parametrizations including Linear, CPL, JBP, and Efstathiou, and obtained specific values for ω_0 : -0.738, -0.796, -0.755, and -0.765, respectively.

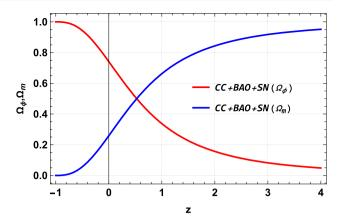


Fig. 7 The plot shows the relation between the density parameters (Ω_{ϕ} and Ω_{m}) and redshift (z) using the values constrained from the combined CC+BAO+SN data-sets

Figure 7 depicts the evolution density parameter for matter and scalar field. According to Fig. 7, the early Universe is dominated by non-relativistic matter, such as dark matter and baryonic matter, while the scalar field density parameter is negligible. When the Universe expands, the matter density parameter decreases as the volume of the Universe increases, but the scalar field density parameter becomes dominant at later times, leading to an acceleration of the expansion of the Universe. For this model, using the combined CC+BAO+SN data-sets, we found the best-fit value of the matter density parameter as $\Omega_{m0} = 0.25849^{+0.00026}_{-0.00025}$, which is somewhat lower than the value reported by the Planck measurement [9].

The scalar field, which is responsible for DE, is a mysterious kind of energy that pervades the Universe and is assumed to be driving the Universe's accelerating expansion. Figures 8 and 9 also show the evolution of the kinetic and potential energy of the scalar field. As time passes, the scalar field changes from a high-energy state to a lower-energy one. This can be observed in the behavior of kinetic and potential energy, which both decrease from high positive to low positive values [36,39,40,84,85].

5 Statefinder diagnostic

The study of the geometrical parameters of the Universe is a fundamental part of modern cosmology. The statefinder pair (r, s), which are geometric quantities directly derived from the metric, is an essential diagnostic tool used to examine the nature of DE. The statefinder parameters are defined by Sahni et al. [86,87] as follows:

$$r = \frac{\ddot{a}}{aH^3} = 2q^2 + q - \frac{\dot{q}}{H},$$
 (42)



Eur. Phys. J. C (2023) 83:670 Page 11 of 14 670

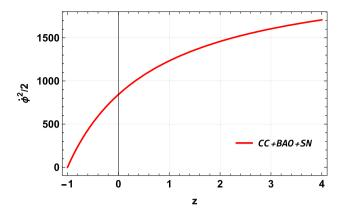


Fig. 8 The plot shows the relation between the kinetic energy for the scalar field $(\frac{\phi^2}{2})$ and redshift (z) using the values constrained from the combined CC+BAO+SN data-sets

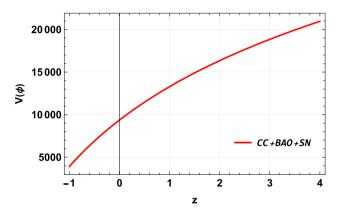


Fig. 9 The plot shows the relation between the potential energy for the scalar field $(V(\phi))$ and redshift (z) using the values constrained from the combined CC+BAO+SN data-sets

$$s = \frac{(r-1)}{3\left(q - \frac{1}{2}\right)}. (43)$$

The dimensionless statefinder parameters r and s are coupled to the higher derivatives of the scale factor. They are model-independent and can differentiate between several DE scenarios based purely on Universe geometry. Especially, for the spatially flat Λ CDM model, the statefinder parameters are r = 1 and s = 0. Different DE models have various values for the statefinder parameters. For example, the quintessence model has r < 1 and s > 0. The Chaplygin gas model has r > 1 and s < 0. Finally, the holographic DE model has r = 1 and $s = \frac{2}{3}$. According to Fig. 10 (r - s plane), the model under consideration has starting values of r < 1 and s > 0, indicating that the scalar field in the Universe behaves as a quintessence. However, as time progresses, the model approaches the Λ CDM model with r=1 and s=0. On the other hand, Fig. 11 (r - q plane) also suggests that while the Universe in the model is currently filled with a quintessential fluid, it is expected to gradually de-Sitter (dS) phase (r = 1)and q = -1), in which the Universe is dominated by a cos-

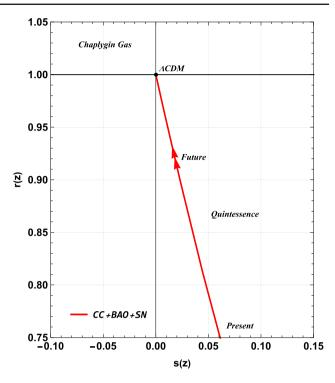


Fig. 10 The plot shows the r-s plane using the values constrained from the combined CC+BAO+SN data-sets with $-1 \le z \le 4$

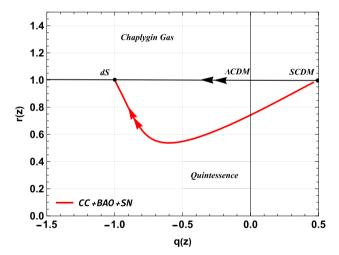


Fig. 11 The plot shows the r-q plane using the values constrained from the combined CC+BAO+SN data-sets with $-1 \le z \le 4$

mological constant, where the expansion of the Universe is accelerating at a constant rate. We can conclude the behavior of the statefinder parameters in the model being studied is consistent with the behavior of the cosmological parameters discussed in the previous section.



670 Page 12 of 14 Eur. Phys. J. C (2023) 83:670

6 Accretion process in scalar field DE model

The study of black hole accretion is an important topic of research in astrophysics. As matter falls into a black hole, it is heated to extremely high temperatures and emits radiation that astronomers can observe. To investigate the accretion process, it is frequently believed that the black hole fluid represents a tiny fraction of the Universe's total matter content and that no matter from the black hole is transformed from dark matter to DE as the Universe expands. This assumption is based on the premise that black holes emerge as a result of the collapse of massive stars, which are predominantly constituted of baryonic matter. On the other hand, dark matter is assumed to be a non-baryonic kind of matter that interacts with other forms of matter, including black holes, very weakly. As a result, it is widely considered that the amount of dark matter falling onto a black hole during the accretion process is insignificant in comparison to the amount of baryonic matter. In this paper, we consider the accretion equation developed by Babichev et al. [44], which is premised on the conservation of the energy-momentum tensor of a perfect non-self-gravitating fluid in the Schwarzschild space-time [88], and a mass variation term that can be supported by geometrical properties of the energy-momentum tensor in diagonal metrics [47].

For an asymptotic observer, the black hole mass rate can be written as [44,47,89],

$$\dot{M} = 4\pi A M^2 \left(\rho_{eff} + p_{eff} \right), \tag{44}$$

where A is a constant [44]. M represents the mass of the black hole and $\rho_{eff} = \rho_m + \rho_{\phi}$ and $p_{eff} = p_{\phi}$ are the total (effective) energy density and pressure of the Universe.

Using Eqs. (13), (14) and (24) in Eq. (44), we obtain the black hole mass as a function of redshift,

$$M(z) = \frac{1}{8\pi A H_0 \sqrt{\Omega_{m0}(z+1)^3 + \log(\alpha + \beta z)} - c_1}, \quad (45)$$

where c_1 is a constant of integration.

As seen in Fig. 5, the matter gets diluted quicker than DE because a huge quantity of energy transfers from matter to DE as the Universe expands. Figure 12 shows that the mass of black holes in this scenario increases over time for some values of A. Figure 12 shows that the mass of black holes in this scenario increases over time for some values of A. The rate of growth decreases and finally ceases when DE becomes the dominant component of the Universe. Furthermore, the figure implies that in this scenario, black holes can reach a maximum mass. This is due to the fact that as the Universe expands, the available mass for black holes to accrete diminishes, eventually leading to a point when black holes can no longer accumulate mass. These findings are consistent with the predictions by Lima et al. [47] for the Λ CDM model.

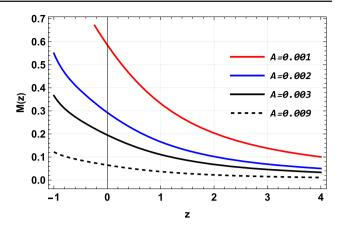


Fig. 12 The plot shows the relationship between the black hole mass (M(z)) and redshift (z) using the values constrained from the combined CC+BAO+SN data-sets and $c_1=0$

7 Conclusion

The concept of DE in the Universe is one of the most exciting and difficult questions in modern cosmology. DE is a mysterious type of energy that appears to pervade the Universe and is assumed to be responsible for the Universe's accelerating expansion. Despite years of research and observation, the nature of DE is still completely unknown, posing a tremendous challenge to our understanding of the Universe. In this paper, we developed an FLRW cosmology model with an acceptable parametrization for scalar field energy density as a logarithmic function of redshift in the framework of the standard theory of gravity, which supports the necessary transition from the decelerated to the accelerated periods of the Universe. We have obtained an exact solution of Einstein's field equations with a scalar field source of DE, which consists of three model parameters. Moreover, utilizing a combination of CC data-sets, BAO, and recently published Pantheon data-sets, we determined the best-fit values for the model parameters. The resulting best-fit values are $H_0 = 67.79_{-0.59}^{+0.59} \, km/s/Mpc$, $\Omega_{m0} = 0.25849_{-0.00025}^{+0.00026}$, and $\beta = 0.77^{+0.24}_{-0.23}$ for the combined CC+BAO+SN data-sets (Table 1). Our findings for H_0 (Fig. 2) and Ω_{m0} (Fig. 7) are highly consistent with contemporary measurements, which were derived from the Planck satellite's observations and estimated as $H_0 = 67.4 \pm 0.5 \ km/s/Mpc$ and $\Omega_m^0 =$ 0.315 ± 0.007 [9]. Furthermore, our results are in agreement with other research studies that have employed similar techniques to estimate the values of both H_0 and Ω_{m0} [74–77].

Furthermore, we examined the dynamics of the deceleration parameter and the densities of both matter and scalar field DE for the constrained values of the model parameters. Figure 4 illustrates the evolution of the deceleration parameter, indicating a recent transition of the Universe from a decelerated to an accelerated phase. The transition redshift is $z_{tr} = \frac{1}{2} \sum_{tr} \frac{1}{2} \frac{1}{2}$



Eur. Phys. J. C (2023) 83:670 Page 13 of 14 670

 $0.79^{+0.02}_{-0.02}$ corresponding to the combined CC+BAO+SN data-sets. The present value of the deceleration parameter is $q_0 = -0.43^{+0.06}_{-0.06}$. The energy densities presented in Fig. 5 display a positive behavior as anticipated. Figure 6 demonstrates the evolution of the EoS parameter, indicating that our cosmological model adheres to the quintessence scenario with the present value $\omega_0 = -0.84^{+0.06}_{-0.05}$. We have also discussed the behavior of kinetic energy and potential energy of the scalar field in Figs. 8 and 9. Figures 10 and 11 illustrate the evolution of the statefinder diagnostic, suggesting a quintessence behavior, which is in concurrence with the other cosmological parameters.

Lastly, our investigation also involved examining the evolution of black holes in the presence of both matter and DE, with consideration given to the Schwarzschild-type metric in the vicinity of the black hole. Figure 12 displays the representation of the black hole mass as a function of redshift, which was derived by determining the energy densities of both the matter and scalar field DE components. It is worth noting that the black hole fluid constitutes an insignificant fraction of the overall matter content. Our findings suggest that black holes within this scenario exhibit an initial increase in mass. However, at later epochs, the growth in mass ceases as a result of DE accretion. Moreover, as cosmic time increases substantially, the mass of the black holes reaches a maximum value [47]. Therefore, we can confidently say that our model provides a viable explanation for the observed phenomena in the Universe. By accurately representing the observed data, our model supports the current understanding of the Universe and provides a foundation for further inquiry. The success of our model in closely matching it with the observed data is an important step forward in our efforts to understand the evolution of the Universe.

Acknowledgements This research project is sponsored by QingLan Project (SG050402010423) and Key Program of Natural Science of Changzhou College of Information Technology (CXZK202203Y). M. Koussour is thankful to Dr. Shibesh Kumar Jas Pacif, Centre for Cosmology and Science Popularization, SGT University for some useful discussions. N. Myrzakulov is thankful to the Science Committee of the Ministry of Science and Higher Education of the Republic of Kazakhstan (Grant No. AP09058240). G. Mustafa is also very thankful to Prof. Xianlong Gao from the Department of Physics, Zhejiang Normal University, for his kind support and help during this research. Further, G. Mustafa acknowledges Grant No. ZC304022919 to support his Postdoctoral Fellowship at Zhejiang Normal University, P. R. China.

Data Availability Statement This manuscript has no associated data or the data will not be deposited. [Authors' comment: As our study is based on theoretical analysis and mathematical modeling, it does not involve the use of specific experimental or observational data. Therefore, there is no empirical data associated with our research, and no data deposition is applicable].

Open Access This article is licensed under a Creative Commons Attribution 4.0 International License, which permits use, sharing, adaptation, distribution and reproduction in any medium or format, as long as you

give appropriate credit to the original author(s) and the source, provide a link to the Creative Commons licence, and indicate if changes were made. The images or other third party material in this article are included in the article's Creative Commons licence, unless indicated otherwise in a credit line to the material. If material is not included in the article's Creative Commons licence and your intended use is not permitted by statutory regulation or exceeds the permitted use, you will need to obtain permission directly from the copyright holder. To view a copy of this licence, visit http://creativecommons.org/licenses/by/4.0/.

Funded by SCOAP³. SCOAP³ supports the goals of the International Year of Basic Sciences for Sustainable Development.

References

- 1. A.G. Riess et al., Astron. J. 116, 1009 (1998)
- S. Perlmutter et al., Astrophys. J. 517, 565 (1999)
- 3. D.J. Eisenstein et al., Astrophys. J. 633, 560 (2005)
- 4. W.J. Percival et al., Mon. Not. R. Astron. Soc. 401, 2148 (2010)
- 5. R.R. Caldwell, M. Doran, Phys. Rev. D **69**, 103517 (2004)
- 6. Z.Y. Huang et al., J. Cosm. Astrop. Phys. **0605**, 013 (2006)
- 7. T. Koivisto, D.F. Mota, Phys. Rev. D **73**, 083502 (2006)
- 8. S.F. Daniel, Phys. Rev. D 77, 103513 (2008)
- 9. P. Collaboration, Astron. Astrophys. 641, A6 (2020)
- M. Koussour, M. Bennai, Class. Quantum Gravity 39, 105001 (2022)
- 11. M. Koussour et al. Eur. Phys. J. C 83, 400 (2023)
- M. Koussour et al., Phys. Dark Univ. 36, 101051 (2022)
- 13. M. Koussour et al., Fortschr. Phys. **71**, 2200172 (2023)
- 14. N. Dalal et al., Phys. Rev. Lett. 87, 141302 (2001)
- 15. S. Weinberg, Rev. Mod. Phys. **61**, 1 (1989)
- 16. B. Ratra, P.J.E. Peebles, Phys. Rev. D 37, 3406 (1988)
- 17. P.J.E. Peebles, B. Ratra, Astrophys. J. **325**, L17–L20 (1988)
- 18. C. Wetterich, Astron. Astrophys. 301, 321–328 (1995)
- 19. S.M. Carroll, Phys. Rev. Lett. 81, 3067 (1998)
- 20. Y. Fujii, Phys. Rev. D 26, 2580 (1982)
- E.J. Copeland, M. Sami, S. Tsujikawa, Int. J. Mod. Phys. D 15, 1753–1936 (2006)
- 22. J. Martin, Mod. Phys. Lett. A 23, 1252-1265 (2008)
- W. Zimdahl, D. Pavn, L.P. Chimento, Phys. Lett. B 521, 133–138 (2001)
- 24. L. Amendola, Phys. Rev. D 62, 043511 (2000)
- S. Nojiri, S.D. Odintsov, S. Tsujikawa, Phys. Rev. D 71, 063004 (2005)
- R.R. Caldwell, M. Kamionkowski, N.N. Weinberg, Phys. Rev. Lett. 91, 071301 (2003)
- 27. T. Chiba et al., Phys. Rev. D 62, 023511 (2000)
- 28. C. Armendariz-Picon et al., Phys. Rev. Lett. **85**, 4438 (2000)
- 29. A.Y. Kamenshchik et al., Phys. Lett. B 511, 265 (2001)
- 30. M.C. Bento et al., Phys. Rev. D 66, 043507 (2002)
- 31. A.Y. Kamenshchik et al., Phys. Lett. B 511, 265 (2001)
- 32. J.S. Bagla et al., Phys. Rev. D 67, 063504 (2003)
- N. Myrzakulov, S. Bekov, S. Myrzakulova, R. Myrzakulov, J. Phys: Conf. Ser. 1391(1), 012165 (2019)
- K. Yerzhanov, K. Yesmakhanova, P. Tsyba, N. Myrzakulov, G. Nugmanova, Astrophys. Space Sci. 341, 681–688 (2012)
- 35. J.K. Singh, R. Nagpal, Eur. Phys. J. C 80, 4 (2020)
- S.K.J. Pacif, S. Arora, P.K. Sahoo, Phys. Dark Universe 32, 100804 (2021)
- 37. M. Bairagi, Phys. Dark Universe 39, 101158 (2023)
- 38. U. Debnath, K. Bamba, Eur. Phys. J. C 79, 1–14 (2019)
- A. Kar, S. Sadhukhan, U. Debnath, Mod. Phys. Lett. A 37, 2250183 (2022)
- 40. U.K. Sharma, M. Kumar, G. Varshney, Universe 8, 12 (2022)



670 Page 14 of 14 Eur. Phys. J. C (2023) 83:670

- 41. J.V. Cunha, J.A.S. Lima, Mon. Not. R. Astr. Soc. **390**, 210 (2008)
- 42. E. Mortsell, C. Clarkson, J. Cosm. Astropar. Phys. **2009**, 01 (2009)
- 43. S.K.J. Pacif et al., Int. J. Geom. Meth. Mod. Phys. **14**, 7 (2017)
- 44. E.O. Babichev et al., Phys. Rev. Lett. 93, 021102 (2014)
- 45. J. Bamber et al., Phys. Rev. D 107, 024035 (2023)
- 46. D. Pugliese, Z. Stuchlík, Phys. Rev. D 106, 124034 (2022)
- J.A.S. Lima, D.C. Guariento, J.E. Horvath, Phys. Lett. B 693, 218 (2010)
- 48. J.D. Barrow, Nucl. Phys. B 310, 743 (1988)
- 49. J.D. Barrow, Phys. Lett. B 235, 40 (1990)
- 50. M. Chevallier, D. Polarski, Int. J. Mod. Phys. D 10, 213 (2001)
- 51. E.V. Linder, Phys. Rev. Lett. 90, 091301 (2003)
- H.K. Jassal, J.S. Bagla, T. Padmanabhan, Mon. Not. R. Astron. Soc. Lett. 356, 1 (2005)
- 53. D.-J. Liu et al., Mon. Not. R. Astron. Soc. 388, 275 (2008)
- 54. G. Efstathiou, Mon. Not. R. Astron. Soc. 310, 842 (1999)
- 55. L. Feng, T. Lu, J. Cosmol. Astropart. Phys. 11, 034 (2011)
- E.M. Barboza Jr., J.S. Alcaniz, J. Cosmol. Astropart. Phys. 02, 042 (2012)
- 57. M. Kunz et al., Phys. Rev. D 80, 083533 (2009)
- 58. A.A. Mamon, Mod. Phys. Lett. A 33, 1850113 (2018)
- 59. A.A. Mamon, K. Bamba, S. Das, Eur. Phys. J. C 77, 1 (2017)
- 60. S. Das et al., Res. Astron. Astrophys. 18, 11 (2018)
- I. Antoniadis, Y. Chen, G.K. Leontaris, J. High Energy Phys. 2020, 1–20 (2020)
- 62. J.D. Barrow, P. Parsons, Phys. Rev. D 52, 5576 (1995)
- 63. C. Pallis, Eur. Phys. J. C 83, 2 (2023)
- 64. D.F. Mackey et al., Publ. Astron. Soc. Pac. 125, 306 (2013)
- 65. B. Yu, Ratra, F-Yin Wang. Astrophys. J. 856, 3 (2018)
- 66. M. Moresco, Month. Not. R. Astron. Soc. 450, L16–L20 (2015)
- 67. G.S. Sharov, V.O. Vasilie, Math. Model. Geom. 6, 1 (2018)

- 68. C. Blake et al., Month. Not. R. Astron. Soc. 418, 1707 (2011)
- 69. W.J. Percival et al., Month. Not. R. Astron. Soc. **401**, 2148 (2010)
- 70. R. Giostri et al., J. Cosm. Astropart. Phys. **1203**, 027 (2012)
- 71. D.M. Scolnic et al., Astrophys. J. **859**, 101 (2018)
- 72. Z. Chang et al., Chin. Phys. C 43, 125102 (2019)
- 73. R. Kessler, D. Scolnic, Astrophys. J. 836, 56 (2017)
- 74. E. Aubourg et al., Phys. Rev. D **92**, 123516 (2015)
- 75. C. Chan, D. Datas, DACD 122, 123710 (2013)
- 75. G. Chen, B. Ratra, PASP **123**, 1127 (2011)
- 76. G. Chen, S. Kumar, B. Ratra, Astrophys. J. 835, 86 (2017)
- S. Capozziello, R. D'Agostino, O. Luongo, Mon. Not. Roy. Astron. Soc. 494, 2576–2590 (2020)
- 78. O. Farooq et al., Astrophys. J. 835, 26-37 (2017)
- 79. J.F. Jesus et al., J. Cosmol. Astropart. Phys. 04, 053-070 (2020)
- 80. J.R. Garza et al., Eur. Phys. J. C 79, 890 (2019)
- S. Basilakos, F. Bauera, J. Sola, J. Cosmol. Astropart. Phys. 01, 050–079 (2012)
- 82. A. Hernandez-Almada et al., Eur. Phys. J. C 79, 12 (2019)
- 83. Q.J. Zhang, Y.L. Wu, J. Cosmol. Astropart. Phys. 2010, 08 (2010)
- 84. J. Zhang, X. Zhang, H. Liu, Phys. Lett. B **651**, 2–3 (2007)
- 85. L.N. Granda, Int. J. Mod. Phys. D 18, 11 (2009)
- 86. V. Sahni et al., JETP Lett. 77, 201 (2003)
- 87. U. Alam et al., Month. Not. Roy. Astron. Soc. 344, 1057 (2003)
- 88. F.C. Michel, Astrophys. Space Sci. 15, 153 (1972)
- 89. P. Martin-Moruno, Phys. Lett. B **659**, 40 (2008)

